

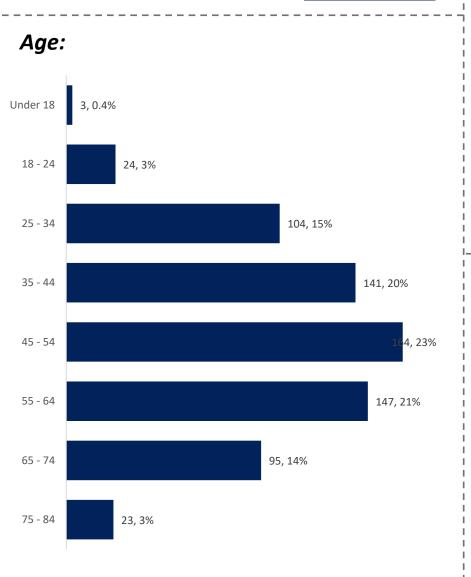
Respondents



Total respondents:


728

Male






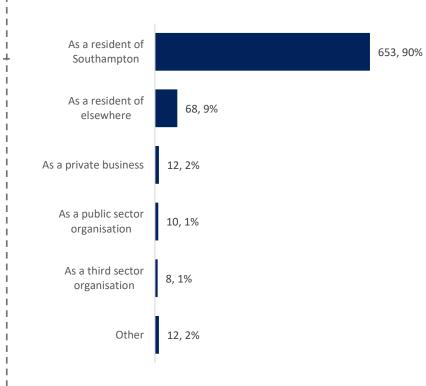
276, 40%



Disability:



Interest in the survey:





Use of the River Itchen

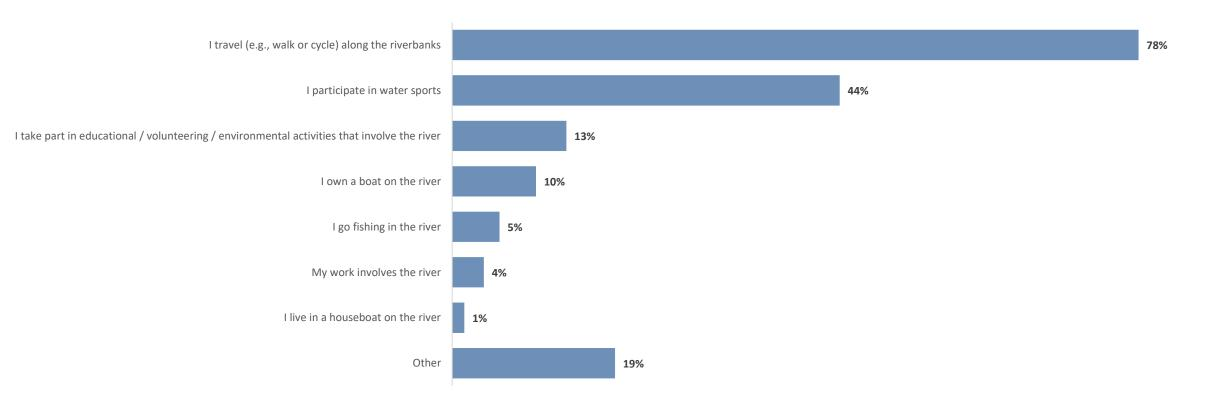


- **Key findings:** The majority of respondents use the River Itchen to travel along the riverbanks (78%)
 - Just under half of respondents also selected that they participate in water sports on the river (44%)

The detail:

Question: How do you use the River Itchen in Southampton?

Overall:





Improvements on the River Itchen



Key findings: • Respondents selected that their top development or improvement to the River Itchen was improvements to water quality (87%), followed by improvements to natural habitats and biodiversity (75%)

The detail:

Question: What developments or improvements would you like to happen to the River Itchen in Southampton?

Overall:

